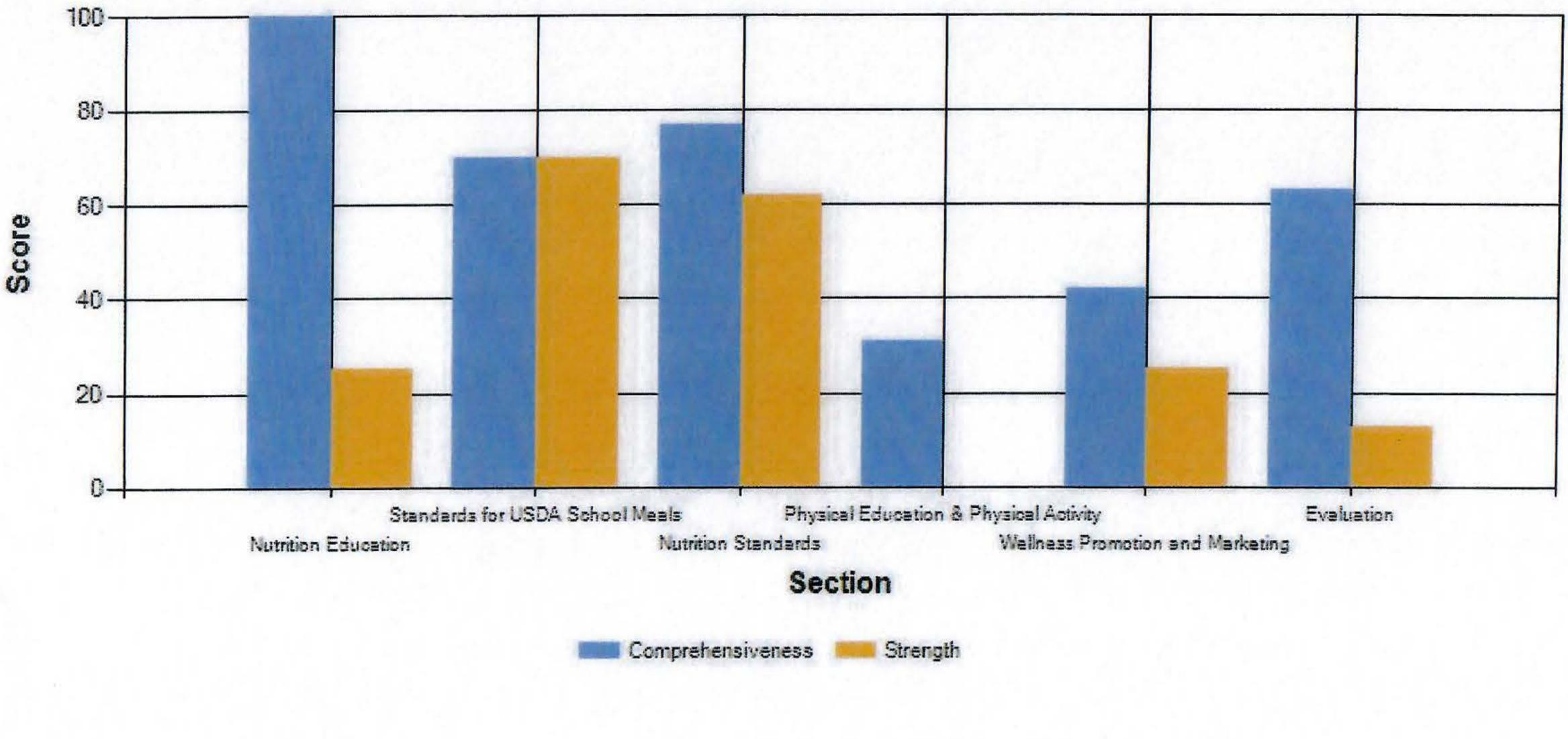
Your District's Scorecard

Congratulations! You have completed the WellSAT. Check out your scorecard below. It contains details of how you scored on each item and section of the assessment. It also provides resources that will help you improve your district's school wellness policy.

Items with a rating of "0" (item not addressed in the policy) or "1" (general or weak statement addressing the item) can be improved by referring to the resource links next to the items. Multiple resources addressing school wellness policy topics are available online. To avoid duplicative information, we have included a small selection, rather than a comprehensive listing.

Version: 3.0 **Policy Name: Alabama Institute for Deaf & Blind**



Section 1. Nutrition Education

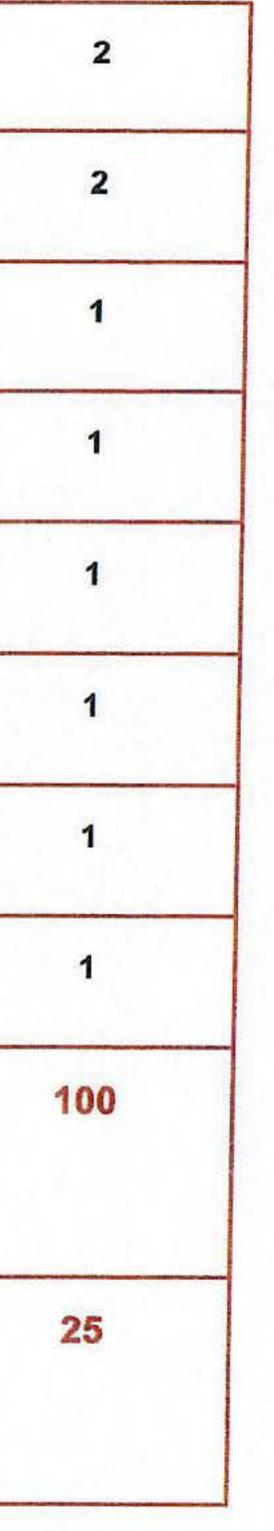
Rating

2/11

| | | and the second second |
|---------------------------|--|-----------------------|
| NE1 | Includes goals for nutrition education that are designed to promote student wellness. | |
| NE2 | Nutrition education teaches skills that are behavior focused, interactive, and/or participatory. | |
| NE3 | All elementary school students receive sequential and comprehensive nutrition education. | |
| NE4 | All middle school students receive sequential and comprehensive nutrition education. | |
| NE5 | All high school students receive sequential and comprehensive nutrition education. | |
| NE6 | Nutrition education is integrated into other subjects beyond health education | |
| NE7 | Links nutrition education with the school food environment. | |
| NE8 | Nutrition education addresses agriculture and the food system. | |
| Subtotal for Section 1 | Comprehensiveness Score: Count the number of items rated as "1"or "2" and divide this number by 8 (the number of items in this section). Multiply by 100. Do not count an item if the rating is "0." | |
| | Strength Score: Count the number of items rated as "2" and divide this number by 8 (the number of items in this section). Multiply by 100. | |

Click here for Nutrition Education Resources

Section 2. Standards for USDA Child Nutrition Programs and School Meals



Rating

| SM1 | Assures complian | |
|---------------------------|--|--|
| SM2 | Addresses access to t | |
| SM3 | District takes step meals. | |
| SM4 | Addresses how to han | |
| SM5 | Specifies how families priced meals. | |
| SM6 | Specifies strategies to | |
| SM7 | Addresses the amount | |
| SM8 | Free drinking water Ensures annual tra Professional Standards | |
| SM9 | | |
| SM10 | Addresses purchas | |
| Subtotal for Section 2 | Comprehensiveness Count the number of ite this section). Multiply by | |
| | Strength Score: Count the number of ite section). Multiply by 10 | |

Click here for School Food Resources

nce with USDA nutrition standards for reimbursable school meals.

the USDA School Breakfast Program.

ps to protect the privacy of students who qualify for free or reduced priced

ndle feeding children with unpaid meal balances without stigmatizing them.

s are provided information about determining eligibility for free/reduced

o increase participation in school meal programs.

t of "seat time" students have to eat school meals.

ter is available during meals.

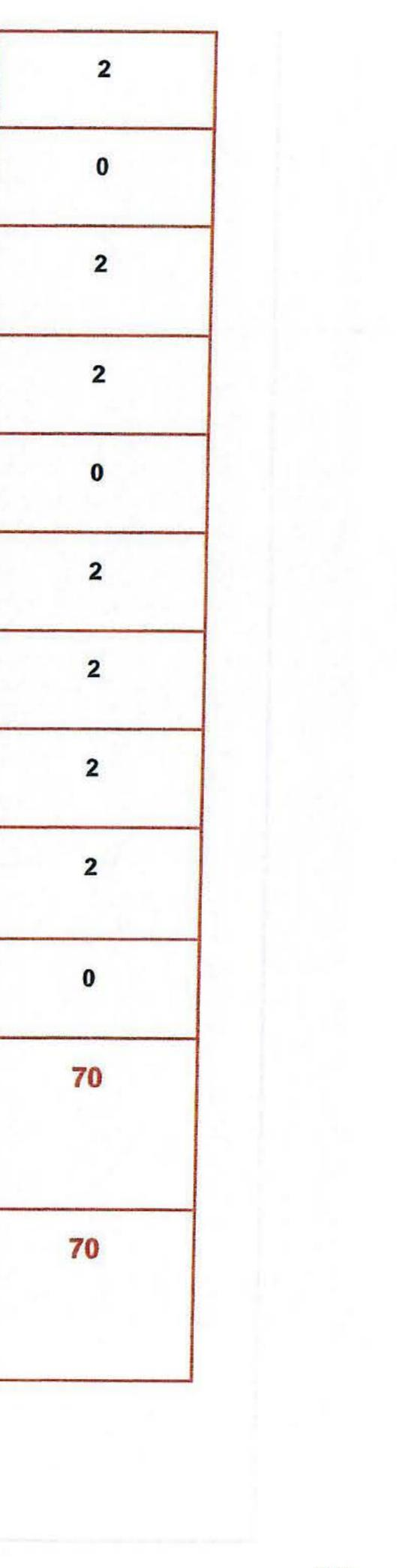
raining for food and nutrition services staff in accordance with USDA ds.

asing local foods for the school meals program.

Score:

tems rated as "1"or "2" and divide this number by 10 (the number of items in by 100. Do not count an item if the rating is "0."

tems rated as "2" and divide this number by 10 (the number of items in this 00.

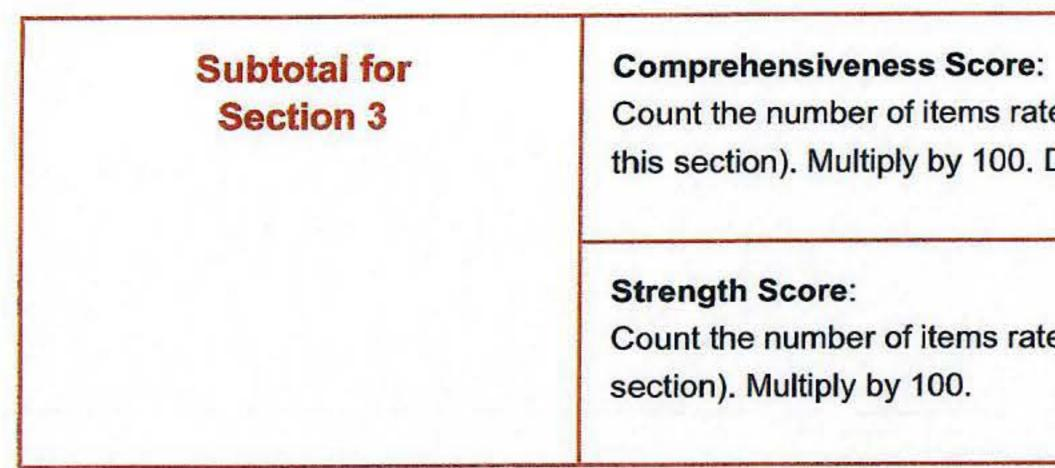


Section 3. Nutrition Standards for Competitive and Other Foods and Beverages

| NS1 | Addresses comp Snacks) for all food a | |
|------|--|--|
| NS2 | USDA Smart Snack s | |
| NS3 | Regulates food a | |
| NS4 | Regulates food a | |
| NS5 | Regulates food a | |
| NS6 | Addresses fundra | |
| NS7 | Exemptions for infrequencies school day. Addresses foods and Regulates food an elementary schools. Addresses nutrition staday, including, before/a | |
| NS8 | | |
| NS9 | | |
| NS10 | | |
| NS11 | Addresses nutrition sta including before/after of | |
| NS12 | Addresses food not be | |
| NS13 | Addresses availability | |

pliance with USDA nutrition standards (commonly referred to as Smart and beverages sold to students during the school day. standards are easily accessed in the policy. and beverages sold in a la carte. and beverages sold in vending machines. and beverages sold in school stores. raising with food to be consumed during the school day. quent school-sponsored fundraisers with food to be consumed during the beverages containing caffeine at the high school level. and beverages served at class parties and other school celebrations in standards for all foods and beverages served to students after the school e/after care on school grounds, clubs, and after school programming. tandards for all foods and beverages sold to students after the school day, care on school grounds, clubs, and after school programming. being used as a reward. of free drinking water throughout the school day.

| 2 | |
|---|---|
| 2 | |
| 2 | |
| 2 | |
| 1 | |
| 1 | |
| 2 | |
| 0 | |
| 2 | |
| 0 | _ |
| 0 | |
| 2 | |
| 2 | |



Section 4. Physical Education and Physical Activity

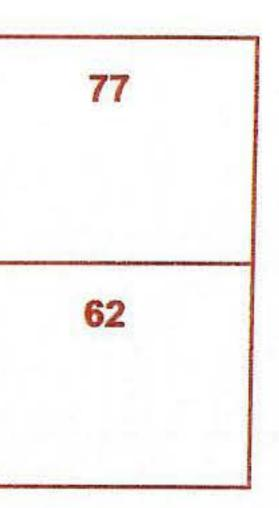
| PEPA1 | There is a written |
|-------|--|
| PEPA2 | The written physical ed physical education star |
| PEPA3 | Physical education pro |
| PEPA4 | Addresses time per we |
| PEPA5 | Addresses time per we |
| PEPA6 | Addresses time per we |
| PEPA7 | Addresses qualification |
| PEPA8 | Addresses providing ph |
| | |

Count the number of items rated as "1"or "2" and divide this number by 13 (the number of items in this section). Multiply by 100. Do not count an item if the rating is "0."

Count the number of items rated as "2" and divide this number by 13 (the number of items in this

Click here for Nutrition Standards Resources

| | and the second sec |
|--|--|
| physical education curriculum for grades K-12. | |
| ducation curriculum for each grade is aligned with national and/or state ndards. | |
| motes a physically active lifestyle. | |
| eek of physical education instruction for all elementary school students. | |
| eek of physical education instruction for all middle school students. | |
| ek of physical education instruction for all high school students. | |
| ns for physical education teachers for grades K-12. | |
| hysical education training for physical education teachers. | |
| | 1 |



Rating

| PEPA9 | Addresses physical e |
|---------------------------|--|
| PEPA10 | Addresses physical e |
| PEPA11 | Addresses family |
| PEPA12 | Addresses before interscholastic opportu |
| PEPA13 | Addresses recess for |
| PEPA14 | Addresses physic |
| PEPA15 | Joint or shared-use ag |
| PEPA16 | District addresses acti walkable/bikeable dist |
| Subtotal for Section 4 | Comprehensiveness Count the number of it this section). Multiply b |
| | Strength Score: Count the number of it section). Multiply by 10 |

Click here for Resources on Physical Activity in Schools

Section 5. Wellness Promotion and Marketing

education exemption requirements for all students.

education substitution for all students.

and community engagement in physical activity opportunities at all schools.

e and after school physical activity for all students including clubs, intramural, tunities.

all elementary school students.

cal activity breaks during school.


greements for physical activity participation at all schools.

tive transport (Safe Routes to School) for all K-12 students who live within tance.

s Score:

items rated as "1"or "2" and divide this number by 16 (the number of items in by 100. Do not count an item if the rating is "0."

items rated as "2" and divide this number by 16 (the number of items in this 100.



| WPM1 | Encourages staff to n |
|---------------------------|---|
| WPM2 | Addresses strate |
| WPM3 | Addresses using phy |
| WPM4 | Addresses physical a |
| WPM5 | Addresses physical a |
| WPM6 | Specifies marketing to |
| WPM7 | Restricts marketing beverages that meet |
| WPM8 | Specifically addresses sports equipment). |
| WPM9 | Specifically addresses printed or electronic e |
| WPM10 | Specifically addresses food and beverage cu containers). |
| WPM11 | Specifically addresses publications, school ra sponsored Internet sit |
| WPM12 | Specifically addresses fundraising programs products and corporat purchases of company |
| Subtotal for Section 5 | Comprehensiveness Count the number of it this section). Multiply b |
| | |

model healthy eating and physical activity behaviors.

egies to support employee wellness.

sical activity as a reward.

activity not being used as a punishment.

activity not being withheld as a punishment.

to promote healthy food and beverage choices.

ing on the school campus during the school day to only those foods and Smart Snacks standards.

es marketing on school property and equipment (e.g., signs, scoreboards,

es marketing on educational materials (e.g., curricula, textbooks, or other educational materials).

es marketing where food is purchased (e.g., exteriors of vending machines, ups and containers, food display racks, coolers, trash and recycling

es marketing in school publications and media (e.g., advertisements in school radio stations, in-school television, computer screen savers, schoolites, and announcements on the public announcement (PA) system).

s marketing through fundraisers and corporate-incentive programs (e.g., that encourage students and their families to sell, purchase, or consume te incentive programs that provide funds to schools in exchange for proof of y products, such as Box Tops for Education).

s Score:

items rated as "1"or "2" and divide this number by 12 (the number of items in by 100. Do not count an item if the rating is "0."

| 0 | |
|-------|--|
| 0 | |
| 1 | |
| 2 | |
| 2 | |
| 0 | |
| 0 | |
| 2 | |
| 0 | |
| 0 | |
| 0 | |
| 1 | |
| 42 | |
| . 416 | |

Strength Score: section). Multiply by 100.

Section 6. Implementation, Evaluation & Communication

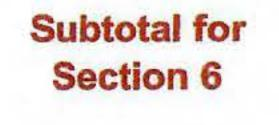
| IEC1 | Addresses the establ |
|------|---|
| IEC2 | Addresses how a food authority, teacher school administrator, and periodic review a |
| IEC3 | Identifies the office policy. |
| IEC4 | Addresses makin |
| IEC5 | Addresses the as every three years. |
| IEC6 | Triennial assessm |
| IEC7 | Addresses a plan |
| IEC8 | Addresses the establis |
| | |

Count the number of items rated as "2" and divide this number by 12 (the number of items in this

Click here for Wellness Promotion and Marketing Resources

blishment of an ongoing district wellness committee. all relevant stakeholders (parents, students, representatives of the school ners of physical education, school health professionals, the school board, r, and the general public) will participate in the development, implementation, and update of the local wellness policy. cials responsible for the implementation and compliance of the local wellness ng the wellness policy available to the public. ssessment of district implementation of the local wellness policy at least once ment results will be made available to the public and will include: for updating policy based on results of the triennial assessment. ishment of an ongoing school building level wellness committee.

| 25 | |
|--------|--|
| | |
| Rating | |
| 1 | |
| 1 | |
| 2 | |
| 0 | |
| 0 | |
| 0 | |
| 1 | |
| 1 | |



Comprehensiveness Score: Count the number of items rated as "1"or "2" and divide this number by 8 (the number of items in this section). Multiply by 100. Do not count an item if the rating is "0."

Strength Score:

Count the number of items rated as "2" and divide this number by 8 (the number of items in this section). Multiply by 100.

Click here for Resources for Wellness Policy Development, Implementation and Evaluation

Overall District Policy Score

Total Comprehensiveness Add the comprehensiveness scores for each of the six section

Total Strength Add the strength scores for each of the six sections above an number by 6.

Federal Requirement Farm to School

Thank you for completing the WellSAT!

Print-friendly version

Export data from the current wellness policy assessment (version 3.0 and WellSAT-I)

Email scores to my registered email address

| ions above and divide this number by 6. | District Score 64 |
|---|----------------------|
| and divide this | District Score 33 |

